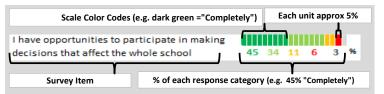
# MY VOICE, MY SCHOOL Parent/Guardian Survey 2015 Report

#### **HOW TO READ THIS REPORT**



#### **MEASURE SCORES**

- Scores are calculated by aggregating the response items in that measure, giving more weight to those reponse items that are harder to agree with.
- · Because schools are compared to other schools in the district, performance may be labeled "weak" despite having a majority of positive responses to individual items.

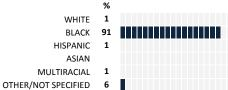


#### **RESPONSE RATE**

#### My School's Response Rate 39%

- Results not reported for schools with a response rate less than 30%.
- · Response rate estimated by dividing the school's April 2015 enrollment by total number of children parents report having at the school.

# **SURVEYED PARENT RACE**



## SCHOOL RECOMMENDATION

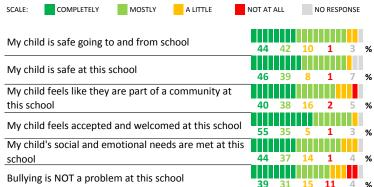
How likely are parents to recommend this school, on a scale of 1 to 10?

My School's Average Score

8.3

## **SCHOOL SAFETY**

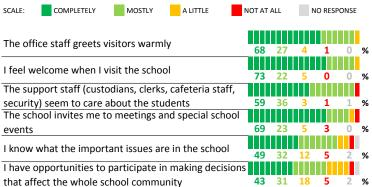
How much do you agree with the following statements about your child's school?



### SCHOOL COMMUNITY

My School's Score	67	STRONG
-------------------	----	--------

How much do you agree with the following statements about your child's school?



## **QUALITY OF FACILITIES**

My School's Score	68	STRONG
-------------------	----	--------

How would you rate the quality of the following facilities at your school?

SC	ALE: EXCELLENT	SATISFACTORY	POOR	DON'T KN	IOW/DNA		NO RES	PONS	Ε
	Your child's class	room		43	32	1	19	5	%
	Access to techno	logy		49	31	1	13	6	%
	Library			40	33	3	19	5	%
	Gym			51	28	3	13	6	%
	Food services/nu	itritious meals		33	41	2	18	6	%
	Overall cleanline	ss of the school		<b>1</b>	22	Ň	12		0/

## **PARENT-TEACHER PARTNERSHIP**

How much do you agree with the following statements about your child's							
teacher?							
SCALE: COMPLETELY MOSTLY A LITTLE	NOT AT ALL NO RESPONSE						
The standard of the standard o							
The teacher(s) respects me	79	18	3	0	0	%	
The teacher(s) does his or her best to help my child							
learn	70	23	6	1	0	%	
The teacher(s) always has my child's best interest in							
mind	61	27	10	0	3	%	
I am comfortable sharing my concerns with this							
teacher(s)	71	23	4	2	0	%	4
My child can learn a lot from this teacher(s)							Ī
		27	5	1	1	%	
My child will be more successful as an adult because							5
of this teacher(s)	49	36	11	2	1	%	
The teacher(s) let me know what they are working							ı
on in class	52	29	11	8	1	%	(
The teacher(s) contacts me personally to discuss my							_
child (strengths, weaknesses)	49	25	15	11	0	%	
The teacher(s) provides suggestions for how to							-
support my child in school	51	30	10	7	2	%	

# ADDITIONAL ITEMS

School ID - 400032

SCALE:	COMPLETELY	MOSTLY	A LITTLE	NOT AT	ALL	NO R	ESPONS	šΕ
I'm happy with my child's summer learning opportunities.				38	30	20 4	8	%
I feel like grading practices in this school are fair				48	37	8 <b>3</b>	4	%
The chi	ldren at this scho	ol respect th	ne school staff	34	46	12 <b>3</b>	5	%

Network - Charter

